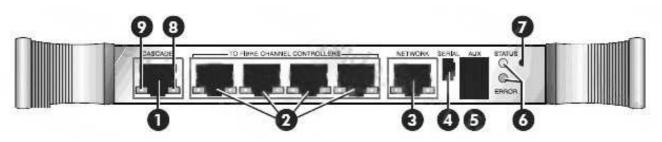
Exam : HP0-J12

Title: Supporting ESL E-Seriesand EML E-Series Libraries

Version : Demo

1. Click the Exhibit button.



Which ESL E-Series tape library component does the exhibit display?

- A.cluster controller
- B.cabinet controller
- C.Interface Manager
- D.Interface Controller

Answer: C

2. What must be configured in CommandView TL when manually adding an ESL E-Series library?

- A.library IP address
- B.library serial number
- C.tape drive and robot SCSI IDs
- D.Interface Manager user name and password
- Answer: A

3. What are the main considerations when choosing a location for an EML E-Series tape library? (Select

three.)

- A.floor space
- B.room height
- C.power requirements
- D.lighting requirements
- E.grounding requirements
- F.distance to disk storage
- Answer: ACE

4. What is the hard wired IP address of the Interface Manager card in an EML E-Series tape library on the private network?

A.1.1.1.1

B.10.0.0.1

C.192.168.2.1

D.155.155.155.1

Answer: C

5. What are possible causes of inventory failure in ESL E-Series tape libraries? (Select two.)

A.The library has a drive failure.

B.One of the clusters is disconnected. C.The

library front is facing bright sunlight.

D.Unapproved bar code labels are being used.

E.The Interface Controller is disconnected from the Fibre Channel switch.

Answer: CD

6. What can you do to speed up the power-on process while troubleshooting an EML 71e library?

A.Remove all media from the library.

B.Power-on the library with the load port door open.

C.Disable the auto audit, remembering to re-enable it and reboot the library before leaving the customer site.

D.Configure inventory mode to bar code labels not required, remembering to reset bar code labels required before leaving the customer site.

Answer: C

7. Which parts of the Extended Tape Library Architecture are SNIA compliant and support the Storage Management Initiative Specifications (SMI-S)? (Select two.)

A.Secure Manager

B.Interface Manager

C.Interface Controller

D.Robotics Controller

E.Command View Tape Library

Answer: BE

8. Which HP document provides the most current, supported configurations for Enterprise class libraries in a SAN environment?
A.Service Guide B.SAN
Design Guide C.EBS
Compatibility Matrix
D.training course documentation

Answer: C

9. What are advantages of using Secure Manager EML? (Select two.)

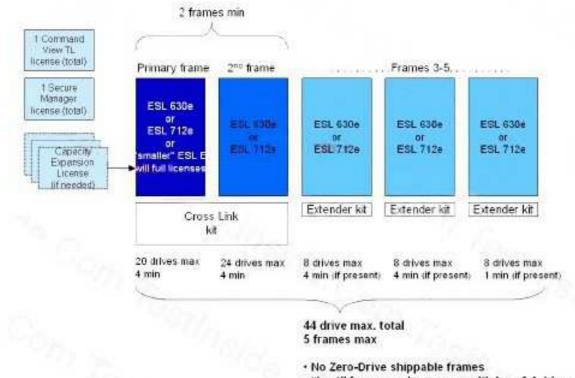
A.It allows library partitioning.

B.Management of direct backup is allowed. C.It

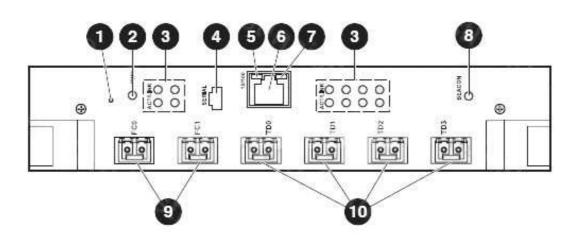
provides faster access to tape devices. D.Device

level mapping is easily configured. E.User access

management is easily configured. Answer: AD



"Last" frame can have non-multiples-of-4 drives



What is the maximum supported number of drives that can be installed in a CLM configuration?

A.40

B.44

C.60

D.64

Answer: B

11. What does the cabinet controller assembly of an ESL E-Series tape library provide a SCSI interface

to?

A.tape devices B.library robotics C.management interface card D.e2400-160 Interface Controller

Answer: B

12. What is reported by the LP/PNL sensor of an ESL E-Series tape library?

A.library door status

B.x-axis motor position C.y-axis

motor position D.magazines and

load ports status Answer: D

13. What is the purpose of the Stop button on the Operator Control Panel of ESL E-Series tape libraries?

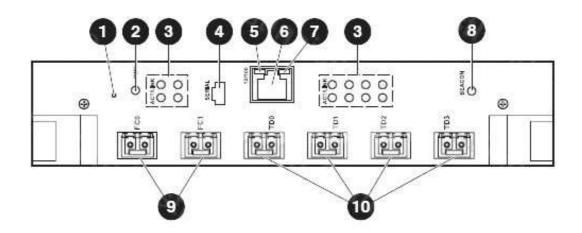
A.to halt the robotics

B.to restart the library

C.to shut down the library

D.to pause a running backup process

Answer: A



In the exhibit, which item number represents the host Fibre Channel connections?

A.4

B.6

C.9

D.10

Answer: C

15. Which tape device attribute does the ESL E-Series tape library Interface Manager use to determine

the physical location of each tape drive in the library?

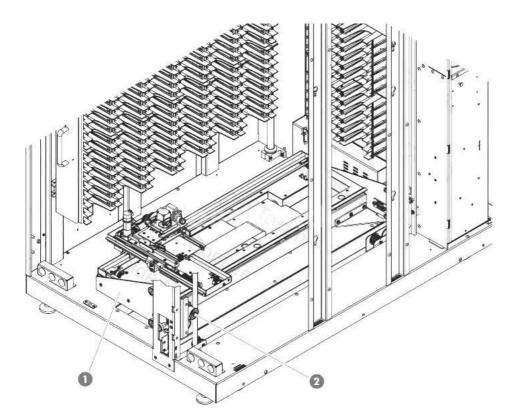
A.bus number

B.SCSI address

C.serial number

D.drive slot position

Answer: C



What does Number 2 on the exhibit represent?

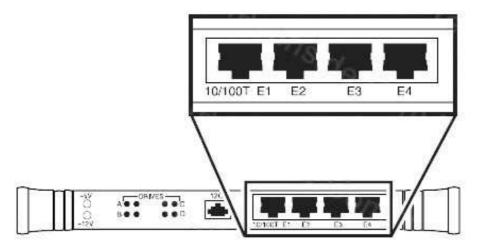
A.x axis motor

B.y axis motor C.optical

scanner D.home

position sensor Answer:

В



Which component is connected to port E1 of the cluster controller if it is in drive cluster 0 of an ESL

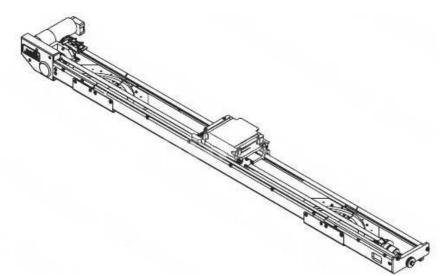
E-Series tape library?

A.cabinet controller

- **B.Interface Controller**
- C.lower cluster controller
- D.Interface Manager card
- Tape Library

Answer: A

18. Click the Exhibit button.



Which ESL E-Series tape library component (used to carry data cartridges to a secondary cabinet) is shown in the figure?

A.CLM arm B.CLM

controller C.picker

assembly

D.cartridge transfer robot

Answer: A

Online OK	ounsi. "Stine
Library	
Software:	Version 3.00p Build 90
Cabinet Contr:	3.8.29
Cabinet Robot:	3.8.30
Serial Number:	US50341033
IEEE ID:	CO5984000200082
Slots:	SDLT LTO Total Unk 600 2810 3410 0
Back	STOP

Which ESL E-Series tape library configuration is shown in the Operator Control Panel Library screen?

A.last cabinet

B.primary cabinet

C.secondary cabinet

D.stand-alone cabinet

Answer: B

20. What are the standard cabling requirements for the Interface Manager card of an EML E-Series tape library?

A.4 x Ethernet to interface controllers, 1 x Ethernet to robotics controller, 1 x Ethernet to LAN

B.4 x Ethernet to interface controllers, 1 x Fibre Channel to robotics controller, 1 x Ethernet to LAN

C.4 x Fibre Channel to interface controllers, 1 x Ethernet to robotics controller, 1 x Ethernet to LAN

D.4 x Fibre Channel to interface controllers, 1 x Fibre Channel to robotics controller, 1 x Ethernet to LAN

Answer: A

21. When is Lock Element Addressing used in the ESL E-Series library?

A.with multiple tape drive clustersB.as an electronic lock of the access doorsC.when multiple Interface Controllers are usedD.for cross-linked libraries with three or more cabinets

Answer: D

22. With which management specification does the Command View TL Provider comply?

A.Direct Management Initiative (DMI)

B.Advanced Remote Management (ARM) C.Simple

Network Management Protocol (SNMP) D.Storage

Management Initiative Specification (SMI-S) Answer:

D

23. What is important to remember when changing from Manual to Automatic mode of the Interface

Manager of an ESL E-Series tape library?

A.All drives must be taken offline.

B.Fibre Channel cables must be unplugged.

C.Interface Controllers must be powered off first.

D.Any customizations created in Manual mode will be lost.

Answer: D

24. What can be connected using the vacant Ethernet port on the right side of the cabinet controller in an

ESL E-Series tape library?

A.an external LAN

B.cluster controllers

C.interface management card

D.Fibre Channel interface controllers

Answer: A

25. For which connection, other than the cabinet controller, is the I2C network cable used in ESL E-Series

tape libraries? A.external LANs B.cluster controllers C.interface management cards D.Fibre Channel interface controllers **Answer:** B

26. How often is the CommandView TL Health Summary screen updated?

A.every 30 seconds

B.at 15-minute intervals

- C.whenever the library status changes
- D.configurable to any value up to 900 seconds

Answer: C

27. Which scheme is used in the Command Line Interface for drive and slot numbers in ESL E-Series

tape libraries?

A.0 based

B.1 based

C.2 based

D.Hex based

Answer: B

28. How many cartridge slots can be used in an 8U drive expansion module mounted at the bottom of an

EML E-Series library?

A.48

B.87

C.94

D.103

Answer: B

29. What is the maximum cartridge slot count in an EML E-Series library?

A.325

B.470

C.505

D.595

Answer: C

30. Which statement about an EML E-Series library is correct?

A.It allows serverless backup with only a few configuration steps if a Secure Manager license is installed.

B.The initial configuration can be done over the front panel, Command View TL or the serial port on the robotics controller using CLI.

C.It is fully compliant with the Storage Management Initiative Specifications (SMI-S) and can be configured with HP Storage Essentials.

D.It bridges the capabilities and features between the business-class HP StorageWorks MSL Series and enterprise-class ESL E-Series tape libraries.

Answer: D

Trying our product !

- ★ 100% Guaranteed Success
- ★ 100% Money Back Guarantee
- ★ 365 Days Free Update
- ★ Instant Download After Purchase
- ★ 24x7 Customer Support
- ★ Average 99.9% Success Rate
- ★ More than 69,000 Satisfied Customers Worldwide
- ★ Multi-Platform capabilities Windows, Mac, Android, iPhone, iPod, iPad, Kindle

Need Help

Please provide as much detail as possible so we can best assist you. To update a previously submitted ticket:





One Year Free Update Free update is available within One ter your purchase. After One ar, you will get 50% discounts for ng. And we are proud to ast a 24/7 efficient Customer t system via Emai

Money Back Guarantee To ensure that you are spending on

quality products, we provide 100% money back guarantee for 30 days from the date of purchase

Security & Privacy

We respect customer privacy. We use McAfee's security service to provide you with utmost security for your personal information & pea of mind.

Guarantee & Policy | Privacy & Policy | Terms & Conditions

100%

Any charges made through this site will appear as Global Simulators Limited. All trademarks are the property of their respective owners.

Copyright © 2004-2014, All Rights Reserved.